Using a new measure of poverty, the anchored Supplemental Poverty Measure (SPM), this fact sheet compares poverty rates in Hawaii to national poverty rates, and shows the role that taxes and transfers play in reducing poverty in Hawaii.

45

40

35

30 25

20

15

10

5

0

976

986 988 990

982 984

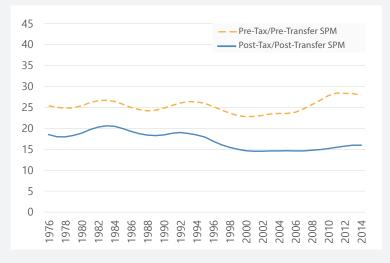
We find:

- The poverty rate in Hawaii increased from 11.8% in 1976 to 17.0% in 2014. The national poverty rate declined from 18.5% to 16.0%.
- Taxes and transfers today reduce the national poverty rate by 12.0 percentage points. Taxes and transfers today reduce the Hawaii poverty rate by 9.9 percentage points.
- The role of taxes and transfers in Hawaii has grown from 4.4 percentage points in 1976 to 9.9 percentage points in 2014, which highlights the growing importance of government programs in reducing poverty in the state.
- The child poverty rate in Hawaii would have been 9.3 percentage points higher in 2014 absent government programs, but with government programs stands at 16.4%.
- The working-age poverty rate in Hawaii would have been 4.6 percentage points higher in 2014 absent government programs, but with government programs stands at 17.4%.
- The elderly poverty rate in Hawaii would have been 30.8 percentage points higher in 2014 absent government programs, but with government programs stands at 16.7%.

Pre-Tax/Pre-Transfer SPM

1992 1994 1996 1998 1998 2002 2002 2004 2006 2008 2008 2010 2012 2012

Post-Tax/Post-Transfer SPM



The anchored SPM improves upon the official poverty measure by 1) adjusting poverty thresholds for costs of living and different

housing situations, 2) taking into account post-tax income, tax

payments, in-kind benefits, and non-discretionary expenses such as out-of-pocket medical expenditures and work/child care

expenses, and 3) defining the household unit more broadly to

include cohabiters and unrelated children living in the home.

The Census Bureau and the Bureau of Labor Statistics developed

the SPM and we use an anchored historical version here to track

Poverty rates in Hawaii have generally increased over time,

from 11.8% in 1976 to 17.0% in 2014. While most states are not

individually identifiable prior 1976, at the national level, poverty

poverty trends since 1976, for Hawaii and the nation.

ANCHORED SPM POVERTY RATE IN THE U.S.

rates declined substantially between 1967 and 1976, from 24.1% to 18.5%. Since then, national poverty rates have decreased even further, from 18.5% in 1976 to 16.0% in 2014.

Nationally, the difference between pre-tax/pre-transfer poverty and post-tax/post-transfer poverty has increased over time, and today transfers reduce poverty by 12.0 percentage points, from 28.0% to 16.0%. In Hawaii, the role of the safety net has also grown over time. In 2014, taxes and transfers reduced poverty in Hawaii by 9.9 percentage points.

The next three graphs present the impact that taxes and transfers have on poverty for children (ages 0-17), working-age adults (ages 18-64) and the elderly (ages 65 and above).

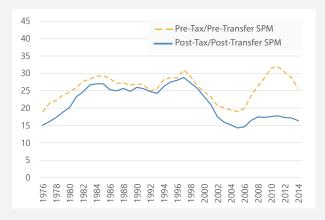


Columbia Population Research Center Advancing Research in Population, Health, and Society



ANCHORED SPM POVERTY RATE IN HAWAII

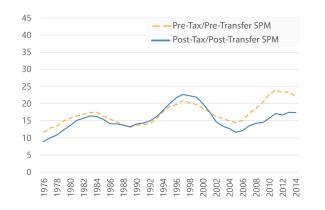
ANCHORED SPM POVERTY RATE OF CHILDREN (AGES 0-17) IN HAWAII



In 1976, the child poverty rate in Hawaii before counting taxes and transfers was 18.9%. Including taxes and transfers reduced the poverty rate for children in 1976 to 15.1%.

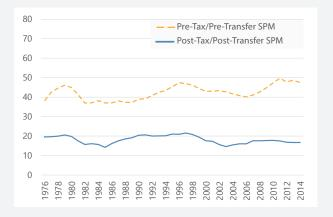
By 2014, taxes and transfers reduced child poverty substantially. Before counting taxes and transfers, the child poverty rate in Hawaii was 25.6%. After counting taxes and transfers, the child poverty rate falls to 16.4% in Hawaii.

ANCHORED SPM POVERTY RATE OF WORKING-AGE ADULTS (AGES 18-64) IN HAWAII



In 1976, the working-age adult poverty rate in Hawaii before counting taxes and transfers was 11.5%. Including taxes and transfers reduced the poverty rate for working-age adults in 1976 to 9.0%.

By 2014, taxes and transfers reduced working-age adult poverty substantially. Before counting taxes and transfers, the working-age adult poverty rate in Hawaii was 22.0%. After counting taxes and transfers, the working-age adult poverty rate falls to 17.4% in Hawaii.



ANCHORED SPM POVERTY RATE OF ELDERLY (AGES 65+) IN HAWAII

In 1976, the elderly poverty rate in Hawaii before counting taxes and transfers was 38.1%. Including taxes and transfers reduced the poverty rate for elderly adults in 1976 to 19.5%.

By 2014, taxes and transfers reduced elderly poverty substantially. Before counting taxes and transfers, the elderly adult poverty rate in Hawaii was 47.5%. After counting taxes and transfers, the elderly poverty rate falls to 16.7% in Hawaii.

*The range of the y axis on this graph for the elderly is larger than it is on graphs for children and working-age adults; this reflects the exceedingly high levels of pre-tax/pre-transfer poverty in this age group

NOTES

- 1. Geographic adjustments for cost of living differences are created using the highest quality data source available in each year (the 1980 and 1990 Decennial Censuses from 1976-1984,
- Department of Housing and Urban Development's Fair Market Rents from 1985-2008, and Census Bureau's SPM Public Use Research Files from 2009-2014). 2. The Current Population Survey is not state-representative prior to 1984. State poverty rates from those early years should be interpreted and cited with caution. All poverty rates are
- computed using appropriate survey weights.

3. National poverty rates from 1976-2012 are 5-year moving averages; the 2013 national rates are 3-year averages, and the 2014 national rates are 2-year averages. State poverty rates from 1978-2012 are 5-year moving averages; 1977 and 2013 state rates are 3-year averages, and 1076 and 2014 state rates are 2-year averages. These numbers thus differ slightly from previous estimates. 4. SPM poverty thresholds are "quasi-relative", increasing gradually over time with the consumption levels of families at the top of the bottom third of consumption expenditure. We use an anchored threshold that adjusts only for inflation.